

HEALTH INSURANCE INNOVATION

2018 AAM Investment Conference June 28th, 2018 Anna Haghgooie Managing Director, Sandbox Industries

TODAY'S TOPIC:

CASE STUDIES OF INNOVATIVE HEALTHCARE COMPANIES



SANDBOX INDUSTRIES

- Start-ups are disrupting incumbents
- Entrepreneurs Define the Future
- Tapping into Innovation Through Investment



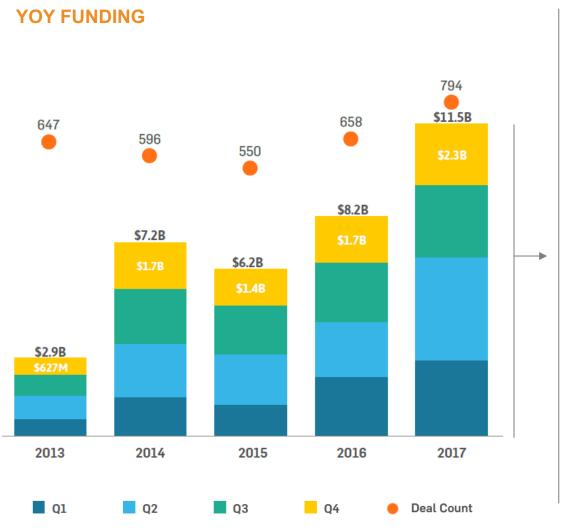


An Independent Licensee of the Blue Cross Blue Shield Association

- Collaborative investment model with BCBS Plans
- \$575 million of capital from 33 BCBS entities across three funds
- Portfolio of 39 companies
- Sandbox is the exclusive provider of investment management services



CURRENT HEALTHCARE TECHNOLOGY AND SERVICES FUNDING ENVIRONMENT



MOST ACTIVE TRENDS: 2017

	Subsector	Total Raised	Deal Count	Avg. Deal Size
1	Patient / Consumer Experience	\$1.64B	191	\$9.3M
2	Personalized Health	\$1.59B	71	\$25.7M
3	Big Data / Analytics	\$1.39B	56	\$26.7M
4	Medical Device	\$1.37B	72	\$20.2M
5	Wellness	\$1.12B	77	\$16.5M
6	Workflow	\$1.07B	161	\$7.5M
7	Research	\$933M	38	\$24.6M
8	Education / Training	\$730M	17	\$48.7M
9	Population Health	\$696M	56	\$13.4M
10	EHR	\$404M	12	\$33.6M



HEALTH PLAN MARKET LANDSCAPE

REGULATORY TRENDS

- Shifting of Risk
- Risk Adjustment
- Alignment of Quality and Reimbursement



CONSUMER TRENDS



- Distribution
- Engagement
- Cost and QualityTransparency

HEALTH PLAN

INNOVATIVE INSURANCE PRODUCTS

CLINICAL TRENDS

- Focused Care Management
- Primary Care Innovation
- Bundled Payments and Episodes of Care
- Care Anywhere



TECHNOLOGY TRENDS



- Analytics
- Precision Medicine and Diagnostics
- Cyber Security



CASE STUDY: Luniotte





LUMIATA USES AI AND DATA SCIENCE TO PREDICT FUTURE STATE OF INDIVIDUAL OR POPULATION'S FUTURE HEALTH (COST, RISK, UTILIZATION)

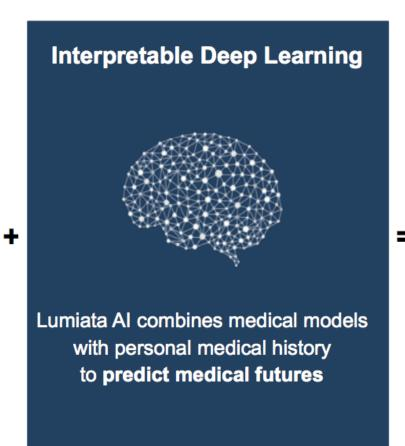


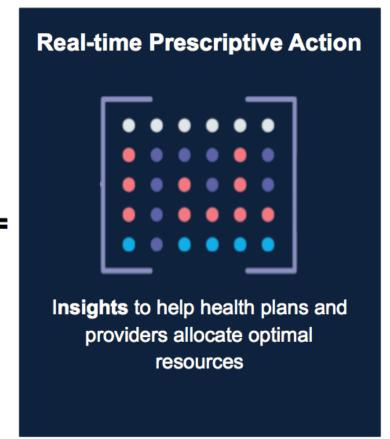
LUMIATA

Lumiata's Medical Map



20M+ patient records to enrich the raw data and build and train models







LUMIATA

Applications:

- Care Management Influence health outcomes through proactive, prescriptive care
- Risk Adjustment Identify undocumented member conditions to maximize payments from ACA and Medicare
- Cost Prediction Predict spend/costs of patients and employer group plans for new and renewal business



CASE STUDY: axial healthcare





AXIAL USES A BIG DATA APPROACH TO NAVIGATING PAIN CARE AND THE OPIOID EPIDEMIC



MARKET SNAPSHOT

+\$300B

Medical costs associated with pain care

\$72.5B

Medical costs incurred by health plans because of non-medical use of opioids

+400%

Increase in number of deaths due to opioid overdoses from 2000 to 2012 with a total of 282 million opioid prescriptions written in 2012

10M

Estimated number of people in the U.S. addicted to or abusing opioids.



AXIAL: SUITE OF SOLUTIONS

ANALYTICALLY-DRIVEN

Proprietary models delivering insight into interventions



- Fueled by data from over 100 million people and 2.4 million providers
- Evidence-based guidelines
- Continuous refinement and reassessment

TECHNOLOGY-FORWARD

Secure delivery of dynamic patient-centered information and recommendations







- Could-based, flexible, dynamic, solutions
- Full suite of solutions to support all stakeholders, Health Plan, Provider, and Patient

CARE-ENABLED

axial's own pharmacists and health coaches working to improve outcomes

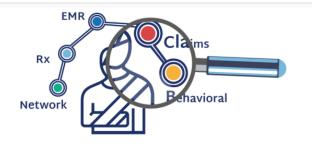


- Pharmacists and coaches to drive outcomes
- Engages with prescribers and patients
- Service models are needed to ensure impact from technology and tools



AXIAL: SUITE OF SOLUTIONS

axialINSIGHT Operating platform that draws on a database of over 100 million lives and the latest clinical evidence to deliver a customized view of pain care and opioid misuse and their associated high costs.





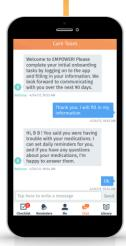
axiaINETWORK

Proven network of highest quality and appropriate cost pain and opioid care facilities.



axialPRACTICE

Practitioner support tools, personalized treatment plans, and clinical consultation.



axialPATIENT

Mobile support and engagement applications for pain and OUD patients.



AXIAL: RESULTS

Multiple Prescribers



Co-Prescribing (with certain sedatives)



Opioid Prescriptions



Opioid-Related Deaths



MEDD (morphine equivalent daily dose)







^{*1} year post-implementation with current client-partner in one market covering ~310,000 lives

